

SCULPTURAL PUBLIC FURNISHINGS





WHAT IS THE GREEN FURNITURE CONCEPT?

We think of it as the intersection between exceptional furniture design and environmental sustainability that yields original, eye-catching and functional furnishings. Above all, our designs are human-centric; engineered with the user experience at heart.



NOVA C SERIES

The award-winning Nova C Series, designed by Johan Berhin, offers freedom of design through modularity. It's an ideal seamless seating solution for large public spaces such as universities, shopping centers, airports, libraries, office lobbies, hotels, and community centers.


The organic look of wood instantly draws people in to have a seat, but it's the remarkable comfort of these seats that encourages them to stay for a while!

And with our revolutionary, super-durable wood finish, the benches are sure to keep their beautiful appearance even in the heaviest traffic environments!


Put a new spin on your public seating with the Nova C Series!



Discover the flexibility to create seating configurations as unique as your space with this sculptural seating line.




AN EXTENSIVE COLLECTION OF STANDARD MODULES





Nova C Bench 45°



Nova C Back Convex 45°

Nova C Double Back

Nova C Back Corner

Nova C Back Elevation

Nova C Senior





Nova C Back Concave 45°





Nova C Double Bench



Nova C Back End Piece



Nova C Back S-Curve



Nova C Senior Double

Nova C Back Wide 30°







Nova C Bench 90°



Nova C Back Convex 90°



Nova C Double Back 45°



Nova C Double Back End Piece

Nova C Kids - Head 30°





Nova C Back



Nova C Back Concave 90°



Nova C Double Bench 45°




Nova C Double Bench End Piece




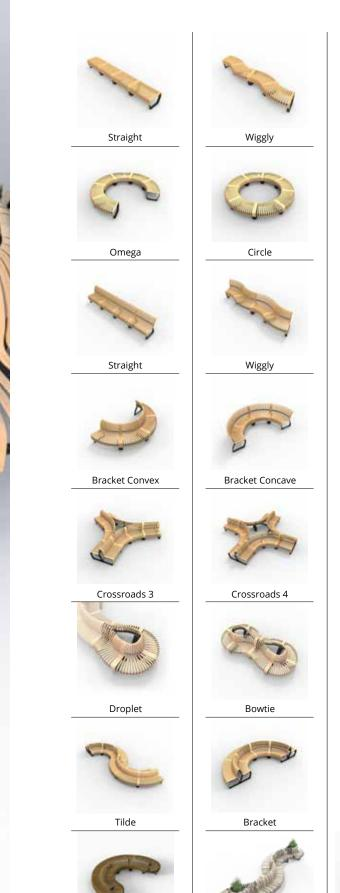
Nova C Kids - Body 30°



Nova C Bench Wide







ENDLESS CONFIGURATION **OPTIONS**

11111

With an expanded collection of standard modules, you can now put together an endless array of configurations. Run wild with unique sculptural shapes, or play it safe with straight models; it all depends on the needs of your unique space.



Double Wave with Droplet

Snake

Bracket

Straight



Ondular

Infinity

Ondular


Omega

Fidget

Omega



Caterpillar



FUNCTIONAL ADD-ONS

Optimize the user experience with these new and improved accessories for the Nova C Series





Nova C Table



Nova C Back Armrest



Nova C Back Armrest Leather






Nova C Table Stone



Nova C Bench Armrest




ONE SEATING LINE TO SERVE ALL GENERATIONS





THE NOVA C KIDS is the playful variation of the Nova C Series, built on a frame that is 3 ½" shorter than the standard seat height. Multicolor modules are clipped side-by-side in a winding configuration to take on the whimsical shape of a friendly caterpillar.

THE NOVA CELEVATION is designed to accommodate users with limited mobility. The steel frame of the seat slopes upwards to seamlessly create an elevated section that is 1 ¼" higher than the standard Nova C. Each elevation module comes with armrests for added support on the way up and on the way down.



A DURABLE FINISH FOR HIGH TRAFFIC ENVIRONMENTS









With low maintenance costs and easy care procedures, this product has proven its ability to maintain a new appearance over a long period of time, even in the heaviest traffic environments.

Easy to replace ribs in the event of vandalism or severe damage

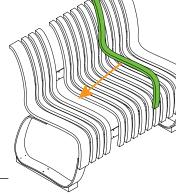
Exceptional furniture deserves a durable finish!


That is why we treat the surface of our wood ribs with the Rubio Monocoat Hard Wax Oil.

Unlike traditional wood stains, the Rubio finish has a unique technology that forms a molecular bond with the wood fibers. This bond occurs with just a single application and creates a durable protection for the wood surface, all while ensuring an intense and deep color.

Thanks to this revolutionary technology, touching up a surface scratch is as simple as polishing a shoe. Simply dip a cloth into a can of Rubio and wipe over the scuff. Remove the excess and allow it to set for a few hours or overnight.

For larger repairs, simply remove the vandalized or damaged rib and replace it with a new one.






RADIUS SERIES

Add character and functionality to any space with the Radius Series, a line of accessories designed to integrate perfectly with the Nova C Series.

The Radius Divider is a privacy screen that attaches to the Nova C Back. Opt for a solid wall, which is an ideal surface for advertising and way-finding or choose the cut-out design for a more sheer effect. Custom cut-out patterns are also possible.


The Radius Planters allow you to incorporate greenery into your bench design. Indoor plants help reduce carbon dioxide levels, airborne dust levels, and help keep air temperatures down.

The Radius Recycle Bins are a quick and easy way to manage waste in your space. They can be installed as single units or connected in a row. The bins are easy to empty and heavy enough to stay in place. They come either as a solid sheet of steel or with custom cutouts. Custom color lids, text and icons on the lids are also available.



MODULES & VARIATIONS

Add character and functionality to any space with these accessories, designed to integrate perfectly with the Nova C Series.









Radius Planter Curved



Radius Planter Divider Convex Radius Planter Slice



Radius Planter Divider Concave

Radius Trellis

Radius Planter



Radius Planter Divider Corner





Radius Planter Divider Circle



Radius Planter Divider Donut




Radius Planter Divider Droplet

Radius Planter Square






Radius Divider



Radius Divider Convex



Radius Divider Concave



Radius Planter Divider Eye

Radius Planter Divider Crossroads 3 Small



Radius Planter Divider Crossroads 4 Small



Radius Bin - Trash Cutout



Radius Bin - Glass Cutout



Radius Bin - Paper Cutout



Radius Bin - Custom Cutout




Radius Bin - Custom Cutout



Radius Bin - Set of Three









CONFIGURATIONS

Choose from a wide variety of configurations, or mix and match modules to customize a design that fits perfectly into your unique space.



Straight w Planters



Straight w Planters



Ondular w Planters



Bracket Convex w Planters



Circle w Planter

Bracket Concave w Planters



Circle w Planters



Circle w Planters





Wiggly w Planters



Donut w Planter



Omega w Planters



Droplet w Planter



Designed by Peter Schumacher, the Leaf Lamp is an ambient and acoustic light made entirely of natural materials.

The foliage consists of thin wool felt leaves that offer both flameproof and soundabsorbing qualities.

The wool leaves are attached to birch branches, which are clustered organically to mimic the natural designs found in nature.

The Leaf Lamp Series comes in two standard formats. The wool clusters can be suspended from the ceiling as a pendant. They can also be fastened to the top of a real birch trunk or steel tube to take on the shape of a tree.

The Leaf Lamp Series won the 2016 Best of NeoCon Award for Innovation in the Decorative Lighting category.







THE NATURAL PROPERTIES OF WOOL

Acoustic | Reduce noise levels significantly Fire-Retardant | Eliminate safety hazards Anti-Static | Remove dust in just seconds

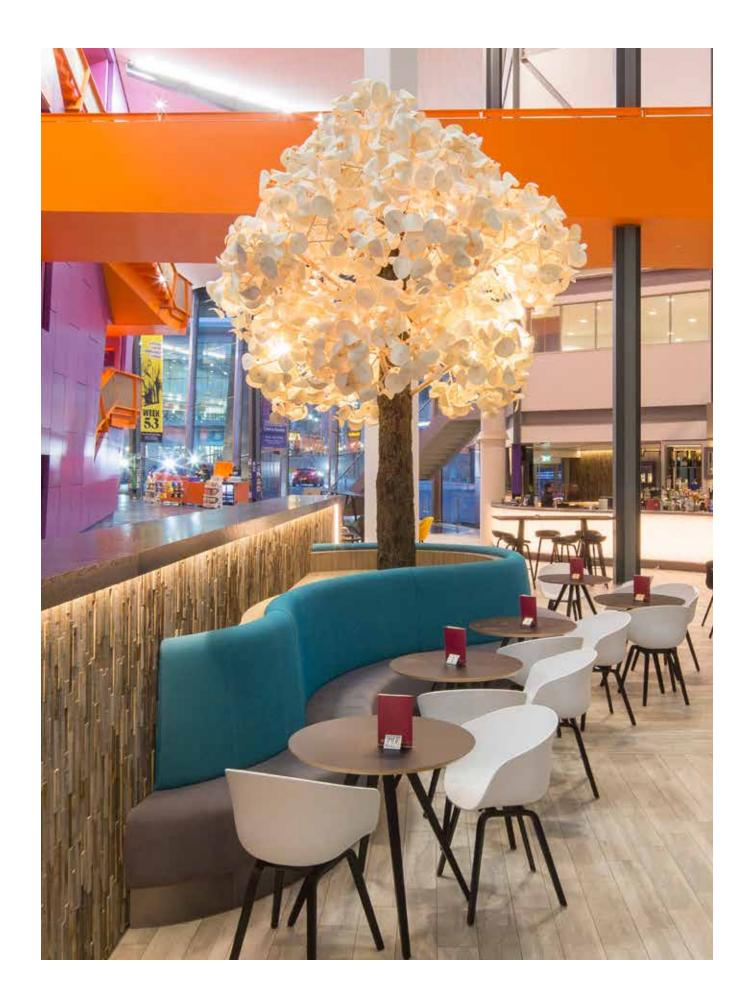




Leaf Lamp Pendant 80



Leaf Lamp Pendant 130








NOW AVAILABLE WITH A STEEL TRUNK AND A WALK-UP CHARGING TABLE




























1 (833) 342-6800 | www.greenfc.com | americas@greenfc.com 173 Rue Merizzi, Montreal, Quebec, H4T 1Y3, Canada

